



10TH MARCH - 13TH MARCH 2025

PRESSIVE®
Your Progress Our Priority...



10 Mar 2025-13 Mar 2025

DOMESTIC:

- Tata Power signs MoU for 7GW renewable energy projects
- Narayana Hrudayalaya subsidiary enters JV agreement
- SJVN inks initial pact to develop 1800MW pumped hydro storage project in Chhattisgarh
- IndusInd Bank says net worth to take 2.35% hit due to account discrepancies
- Zydus Lifesciences gets USFDA nod to market generic antifungal shampoo
- BHEL keen to work in West Asia once situation normalises: Heavy Industries Minister
- Ola Electric under scrutiny over regulatory violations: Store raids, vehicles seized, showrooms shut
- IDBI Bank disinvestment: privatisation likely to be finalised in March, say reports
- Shipbuilding, signalling next growth engines: Titagarh Rail Systems
- Tata Capital plans to raise USD750mn via ECBs under USD2bn MTN programme
- BEL secures orders worth Rs8,430mn
- Anupam Rasayan signs USD106mn LOI with Korean MNC
- SPML Infra signed Rs6179.8mn irrigation project agreement
- Jindal Stainless investing Rs700cr on decarbonisation projects
- Examining probe report, no clean chit yet to Hero MotoCorp: MCA
- Nestle partners with Thakral Innovations as distribution partner for Nespresso
- SRF acquires Kanpur Plastipack's CPP business to bolster offerings
- TCS to buy 100% in commercial realty firm for Rs2,250cr
- Swiggy fleet to be 100% electric by 2030
- IIHL's Rs5,600cr payment paves way for Reliance Capital acquisition
- Patanjali Foods partners with Manipur govt. for oil palm plantation initiative
- IndiGo to invest USD45mn in IFSC subsidiary
- HFCL's subsidiary secures order worth Rs44cr
- Thermax forms JV with Brazil's OCQ, takes 51% stake to manufacture acrylic resins in India
- Vedanta repays USD900 million loan
- Carysil enters agreement to supply quartz sinks to US retail chain
- Azad Engineering inaugurates exclusive manufacturing facility for MHI
- Max Healthcare to enter long-term service agreement for new 200-bed hospital in Pitampura

ECONOMY:

- US dollar drops to five-month-low against Japanese Yen over Donald Trump's tariff concerns
- Rupee slumps 45 paise, biggest drop in two weeks
- Retail inflation hits 7-month low, industrial output sees growth

INDUSTRY:

- FMCG turnaround: Rural recovery, M&A to drive sector ahead
- Canada dollar slumps as Donald Trump threatens to double steel and aluminum tariffs to 50%
- Parliamentary panel bats for structured timeline for coal gasification

10 Mar 2025-13 Mar 2025

COVERAGE NEWS:

Shilpa Medicare Ltd: The USFDA has conducted an inspection at Unit-1 of Shilpa Pharma Lifesciences Ltd, located at Raichur from 3rd-7th March, 2025. At the end of inspection, the unit received 1 observation which is procedural in nature.

Container Corporation of India Ltd: The company has signed an MoU with The Energy and Resources Institute (TERI) to set up Centre of Excellence (COE) for green & sustainable logistics solutions.

J.B. Chemicals & Pharmaceuticals Ltd: The company's formulations manufacturing facility-T20 located at Gujarat was inspected by the USFDA from 3rd-7th March, 2025. At the end of the inspection, the USFDA issued Form 483 with zero observations.

Sun Pharmaceutical Industries Ltd: The company has announced of acquiring Checkpoint Therapeutics; an immunotherapy and targeted oncology company, for an upfront cash payment of USD4.10 per share, representing premium of approx. 66% to its closing price on 7th March, 2025.

RSWM Ltd: The Board of RSWM has approved execution of share subscription and shareholders' agreement amongst, RSWM, Singularity Growth Opportunities Fund II and Bhilwara Energy Ltd (alongwith existing shareholders) for investment of an aggregate amount of Rs2,500mn by Singularity and its affiliates in BEL as consideration for subscription, allotment and issuance of 175,95,979 equity shares of FV of Rs10 each by BEL. Additionally, after the closing of the investment transaction; Singularity has the option of investing a further aggregate amount of Rs2,500mn for such number of equity shares of BEL.

ICICI Bank Ltd: The Board of ICICI Securities has set forth 24th March, 2025, as the record date to identify its public shareholders whose equity shares will be cancelled and will receive new equity shares of ICICI Bank Ltd based on the approved swap ratio. According to the press release dated 11th June, 2023, the earlier approved scheme was 67 ICICI Bank shares for every 100 shares ICICI Securities.

Alkem Laboratories Ltd: (i) The company has announced launch of generic Empagliflozin and its combinations in India under the brand name Empanorm at prices approx. 80% lower than the innovator products; indicated for treatment of type-2 diabetes mellitus, chronic kidney disease (CKD) and chronic heart failure (HF), (ii) The USFDA conducted a Bioresearch Monitoring (BIMO) inspection at the company's bioequivalence center located at Taloja from 10th-13th March, 2025 and at the end of the inspection the centre received Form 483 with zero observation.

Sejal Glass Ltd: The Board has considered and approved the withdrawal of the issue & allotment on preferential basis, due to current market situation (issuance of 347,150 equity shares on a preferential basis (at Rs610 per equity share/warrant) to certain identified non-promoter person/entities and 177,850 warrants convertible into equity shares to promoter/promoter group). The withdrawal will not impact the financial stability, operations, or growth prospects of the company.

Pondy Oxides and Chemicals Ltd: The company has incorporated POCL Recycle City LLP to undertake the business of dismantling, shredding of ferrous and non-ferrous metal and other non-metallic scrap.

Jubilant Ingrevia Ltd: The company has signed a power purchase agreement with O2 Power to source renewable energy for its SEZ Bharuch manufacturing facility in Gujarat, covering 50% of its power needs.

The Week That Went By:

Throughout the week, the Index oscillated in the range of 22,330-22,620 and finally settled the week at 22,397.20 with a loss of 155.30 points. Barring Pharma, all the other sectors ended in red with IT and Media being the major laggards. The Broader markets underperformed the Frontline Index as Midcaps and Smallcaps declined by 2.17% and 3.91%, respectively.

Nifty50=22,397.20

BSE Sensex30=73,828.91

Nifty Midcap 100=48,125.10

Nifty Smallcap100=14,897.35

10 Mar 2025-13 Mar 2025

NIFTY (WEEKLY)



BANK NIFTY (WEEKLY)



MARKET OUTLOOK

Nifty50 has been oscillating within a defined range of 22,330-22,620, and any breakout in either directions will set the tone for its future trend. Similarly, **BankNifty** has been moving within the range of 47,900-48,900, with a breakout likely to determine its next direction. The **Energy sector** is experiencing fluctuations in a narrow range near the neckline of an Inverted Head and Shoulder Formation, making it important to monitor the sector for a potential pattern breakout. As mentioned in the previous weekly note, the **IT sector** has performed as expected, though some correction is still anticipated before it tests its long-term trendline support. The **FMCG segment**, like Nifty50, is also oscillating in a tight range, awaiting a breakout in either direction. The **Metal sector**, after a firm move and pattern breakout in the previous week, is currently undergoing a pullback. A break above 8950 is necessary to resume its uptrend. In the **Pharma space**, stock-specific buying is visible, with **Cipla and Sun Pharma** showing strong potential.



10 Mar 2025-13 Mar 2025

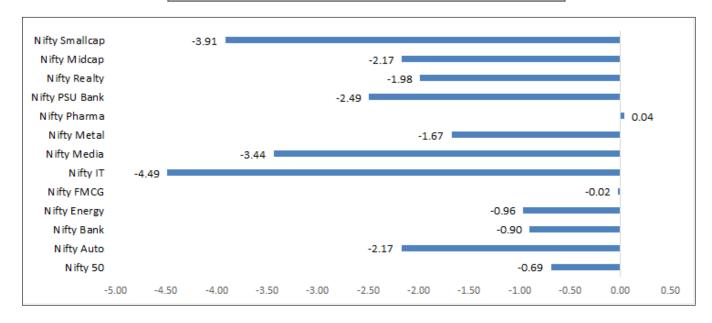
NIFTY 50 COMPONENTS (WEEKLY PERFORMANCE)

Adani Enterprises	(1.20%)
Adani Ports	(2.22%)
Apollo Hospital	(1.81%)
Asian Paints	(1.51%)
Axis Bank	(2.67%)
Bajaj Auto	(0.67%)
Bajaj Finance	0.11%
Bajaj Finserv	(1.74%)
BEL	1.41%
Bharti Airtel	(0.31%)
BPCL	1.27%
Britannia	(0.48%)
Cipla	0.07%
Coal India	(0.56%)
Dr. Reddy's Labs	(2.37%)
Eicher Motors	(2.34%)
Grasim	(1.54%)
HCL Tech	(1.71%)

HDFC Bank	1.01%
HDFC Life	(0.74%)
Hero Motocorp	(3.43%)
Hindalco	(1.72%)
HUL	(1.40%)
ICICI Bank	2.91%
IndusInd Bank	(28.06%)
INFY	(6.29%)
ITC	1.91%
JSW Steel	(0.83%)
Kotak Bank	2.56%
LT	(1.76%)
M&M	(3.06%)
Maruti	(1.27%)
Nestle India	(1.46%)
NTPC	0.11%

ONGC	(3.18%)
PowerGrid	1.77%
Reliance	0.02%
SBI Life	(1.56%)
SBIN	(0.54%)
ShriRam Finance	(1.74%)
Sun Pharma	4.53%
Tata Consumer	(1.96%)
Tata Motors	1.11%
Tata Steel	(0.53%)
TCS	(2.58%)
Tech Mahindra	(3.62%)
TITAN	(2.44%)
Trent	0.62%
Ultratech	(0.97%)
Wipro	(7.10%)

SECTORAL PERFORMANCE

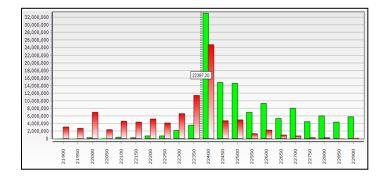


10 Mar 2025-13 Mar 2025

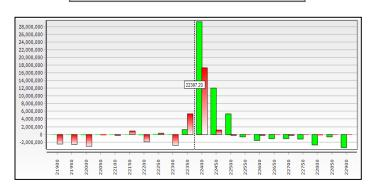
Weekly Derivative:

The Nifty50 is presently trading at the lower end of its well-defined range of 22,330-22620. The OI Data indicates that the strike of 22,400 has a significant concentration of Call as well as Put open interest. This represents the ongoing tug-of-war between bulls and bears, which is influenced by price movements in the Index. A similar trend was observed in BankNifty with PUT OI construction at 48,000 strike serves as a make-or-break level, which is a well-established support. The 47,500 strike is the subsequent support, while the 48,500 strike is a barrier for BankNifty, given the considerable concentration of call writing.

Nifty OI Concentration Weekly

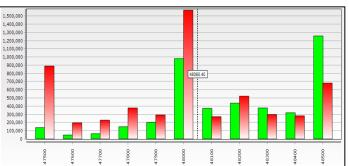


OI Change In Weekly



BANK NIFTY

BankNifty OI Concentration Weekly





OI Change In Weekly

Top Long Build Up

Name	LTP	% change	OI	% OI
CAMS	3371.75	2.28	1569250	37.19
DMART	3801.00	3.27	5254500	10.98
SOLARINDS	10061.50	2.70	380550	8.86
DELHIVERY	240.43	0.42	7923900	8.18

Top Short Build Up

Name	LTP	% change	OI	% OI
POLICYBZR	1323.10	(5.96)	6431100	15.06
RAMCOCEM	804.00	(1.98)	5855650	11.58
TATATECH	633.15	(1.08)	3453800	8.65
TITAGARH	691.45	(1.24)	1214375	8.25

10 Mar 2025-13 Mar 2025

SECTORAL GAINER



The **Pharma sector** managed to end in the green and was the only gainer of the week. Heavyweight **Sun Pharma** was the only stock that ended the week with considerable gains of 4.53%, whereas **NatcoPharma** (5.26%), **Gland Pharma** (4.45%) and **Mankind** (4.42%) were the major laggards.

SECTORAL LOSER



With a loss of 4.49%, the **IT sector** underperformed the Benchmark Index. All the components ended the week in red, with **LTTS** (9.11%) and **Wipro** (7.10%) being the major laggards, followed by **Infosys** (6.29%) and **Coforge** (5.38%). As shown in the chart, the sector is approaching its long term trendline support from where we can anticipate a trend reversal.

10 Mar 2025-13 Mar 2025

DISCLAIMERS AND DISCLOSURES-

Progressive Share Brokers Pvt. Ltd. and its affiliates are a full-service, brokerage and financing group. Progressive Share Brokers Pvt. Ltd. (PSBPL) along with its affiliates are participants in virtually all securities trading markets in India. PSBPL started its operation on the National Stock Exchange (NSE) in 1996. PSBPL is a corporate trading member of Bombay Stock Exchange Limited (BSE), National Stock Exchange of India Limited (NSE) for its stock broking services and is Depository Participant with Central Depository Services Limited (CDSL) and is a member of Association of Mutual Funds of India (AMFI) for distribution of financial products.

PSBPL is SEBI registered Research Analyst under SEBI (Research Analysts) Regulations, 2014 with SEBI Registration No. INH000000859/Research Analyst BSE Enlistment No. 5049. PSBPL hereby declares that it has not defaulted with any stock exchange nor its activities were suspended by any stock exchange with whom it is registered in last five years. PSBPL has not been debarred from doing business by any Stock Exchange / SEBI or any other authorities; nor has its certificate of registration been cancelled by SEBI at any point of time.

PSBPL offers research services to clients as well as prospects. The analyst for this report certifies that all of the views expressed in this report accurately reflect his or her personal views about the subject company or companies and its or their securities, and no part of his or her compensation was, is or will be, directly or indirectly related to specific recommendations or views expressed in this report.

Other disclosures by Progressive Share Brokers Pvt. Ltd. (Research Entity) and its Research Analyst under SEBI (Research Analyst) Regulations, 2014 with reference to the subject company (s) covered in this report-:

- · PSBPL or its associates financial interest in the subject company: NO
- · Research Analyst (s) or his/her relative's financial interest in the subject company: NO
- · PSBPL or its associates and Research Analyst or his/her relative's does not have any material conflict of interest in the subject company. The research Analyst or research entity (PSBPL) has not been engaged in market making activity for the subject company.
- · PSBPL or its associates actual/beneficial ownership of 1% or more securities of the subject company at the end of the month immediately preceding the date of publication of Research Report: NO
- · Research Analyst or his/her relatives have actual/beneficial ownership of 1% or more securities of the subject company at the end of the month immediately preceding the date of publication of Research Report: NO
- · PSBPL or its associates may have received any compensation including for brokerage services from the subject company in the past 12 months. PSBPL or its associates may have received compensation for products or services other than brokerage services from the subject company in the past 12 months. PSBPL or its associates have not received any compensation or other benefits from the Subject Company or third party in connection with the research report. Subject Company may have been client of PSBPL or its associates during twelve months preceding the date of distribution of the research report and PSBPL may have co-managed public offering of securities for the subject company in the past twelve months.
- · The research analyst has served as officer, director or employee of the subject company: NO
- · Registration granted by SEBI and certification from NISM is in no way guarantee performance of the intermediary or provide any assurance of returns to investors

PSBPL and/or its affiliates may seek investment banking or other business from the company or companies that are the subject of this material. Our sales people, traders, and other professionals may provide oral or written market commentary or trading strategies to our clients that reflect opinions that are contrary to the opinions expressed herein, and our proprietary trading and investing businesses (if any) may make investment decisions that may be inconsistent with the recommendations expressed herein. In reviewing these materials, you should be aware that any or all of the foregoing, among other things, may give rise to real or potential conflicts of interest including but not limited to those stated herein. Additionally, other important information regarding our relationships with the company or companies that are the subject of this material is provided herein. This report is not directed to, or intended for distribution to or use by, any person or entity who is a citizen or resident of or located in any locality, state, country or other jurisdiction where such distribution publication, availability or use would be contrary to law or regulation or which would subject PSBPL or its group companies to any registration or licensing requirement within such jurisdiction. If this document is sent or has reached any individual in such country, especially, USA, the same may be ignored. Unless otherwise stated, this message should not be construed as official confirmation of any transaction. None of the material, nor its content, nor any copy of it, may be altered in any way, transmitted to, copied or distributed to any other party, without the prior express written permission of PSBPL. All trademarks, service marks and logos used in this report are trademarks or registered trademarks of PSBPL or its Group Companies. The information contained herein is not intended for publication or distribution or circulation in any manner whatsoever and any unauthorized reading, dissemination, distribution or copying of this com

Terms & Conditions:

This report has been prepared by PSBPL and is meant for sole use by the recipient and not for circulation. The report and information contained herein is strictly confidential and may not be altered in any way, transmitted to, copied or distributed, in part or in whole, to any other person or to the media or reproduced in any form, without prior written consent of PSBPL. The report is based on the facts, figures and information that are considered true, correct, reliable and accurate. The information is obtained from publicly available media or other sources believed to be reliable. Such information has not been independently verified and no guaranty, representation of warranty, express or implied, is made as to its accuracy, completeness or correctness. All such information and opinions are subject to change without notice. The report is prepared solely for informational purpose and its at discretion of the clients to buy or sell or subscribe for securities or other financial instruments for the clients. Though disseminated to all the customers simultaneously, not all customers may receive this report at the same time. PSBPL will not treat recipients as customers by virtue of their receiving this report.

Registered Office Address:

Progressive Share Brokers Pvt. Ltd,
122-124, Laxmi Plaza, Laxmi Indl Estate,
New Link Rd, Andheri West,
Mumbai—400053, Maharashtra
www.progressiveshares.com | Contact No.:022-40777500.

Compliance Officer:

Ms. Neha Oza,

Email: compliance@progressiveshares.com,

Contact No.:022-40777500.

Grievance Officer:

Email: grievance cell@progressive shares.com

